Recent Improvements to the Advanced, Multiple Through Crack Solution

J.A. Harter

For

LexTech, Inc.

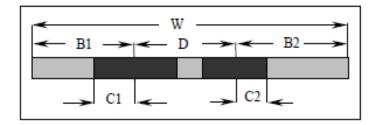
AFGROW Workshop

Layton, UT Sep 2013

Current Multiple Through Crack Solution

StressCheck and FRANC2D/L FEM Solutions for W=40, 24,20, 16, 8, & 4 were completed in 1998

Numerous crack lengths were modeled: 0.02 < C1/C2 < 50



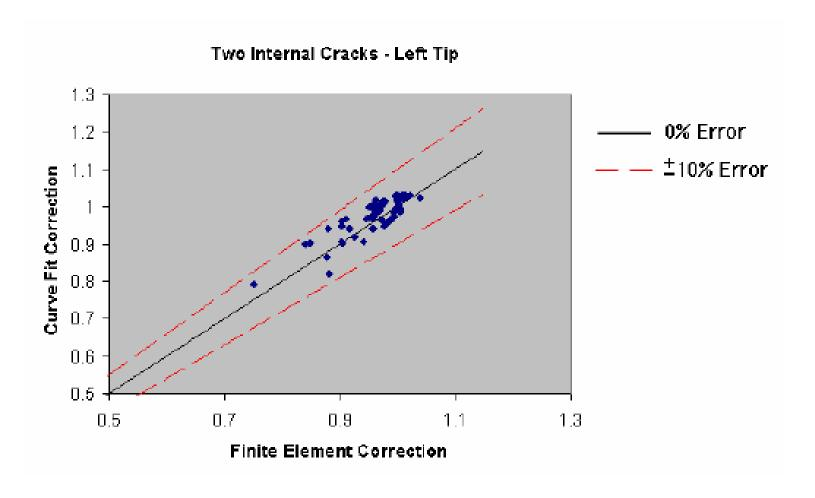
Legend

- W Width of the plate
- H Height of the plate
- C1 Left crack length
- C2 Right crack length
- B1 Offset from the left edge of specimen to the center of left crack
- B2 Offset from the right edge of specimen to the center of right crack
- D Distance between the crack centers

Solution Parameters

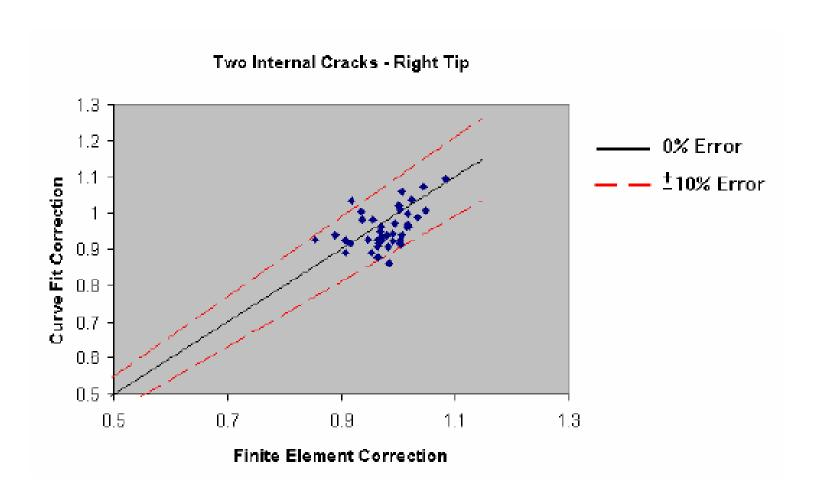
Description	Parameter
Plate width	W
Left crack length	C1
Right crack length	C2
Distance between cracks	D
Crack length ratio	C1/C2
Crack length to distance ratio	(C1+C2)/D

Solution Correlation



Outside Crack Tips

Solution Correlation



Inside Crack Tips

Solution Update

Why?

The solution is used as the basis to determine the effect of cracks approaching other cracks

Some Users have reported results that are counter-intuitive

New Solution

StressCheck FEM results have been obtained for additional plate widths

1 & 2 inches

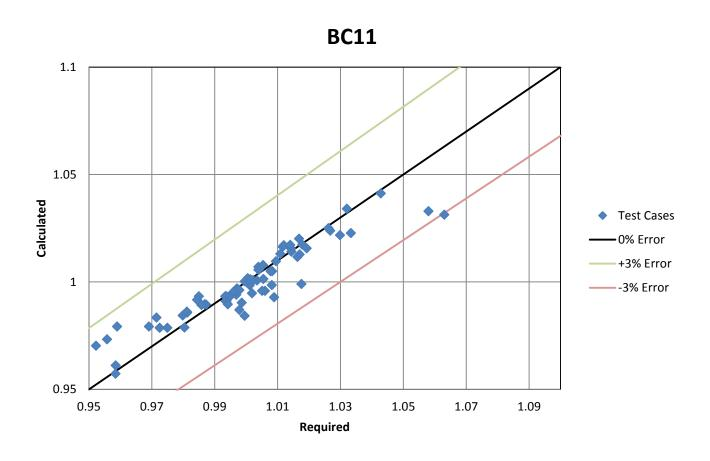
StressCheck FEM results for several previous geometric cases were compared to the original results

Cases for W=4 and 8 were within 1% of the old results

The additional data was used to re-evaluate and update the old curve fit cases

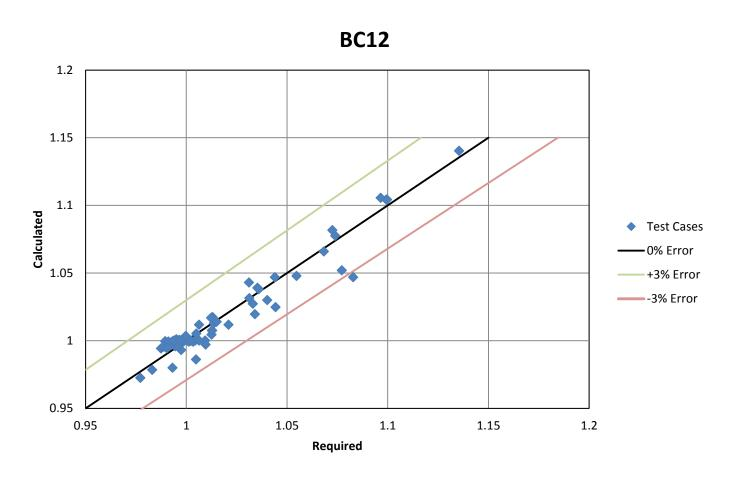
The new fits were performed for: 1 < W < 8

New Correlation



Outside Crack Tips

New Correlation



Inside Crack Tips

What's Next?

- Implement the new fit AFTER the upcoming release
- Test the solution for larger plate width & make any required modifications
- Release the updated solution ASAP